

## **Franklin**



**ELEVATION A** 



**ELEVATION B** 



**ELEVATION C** 



**ELEVATION D** 



**ELEVATION E** 

REV 04/24 (451F)



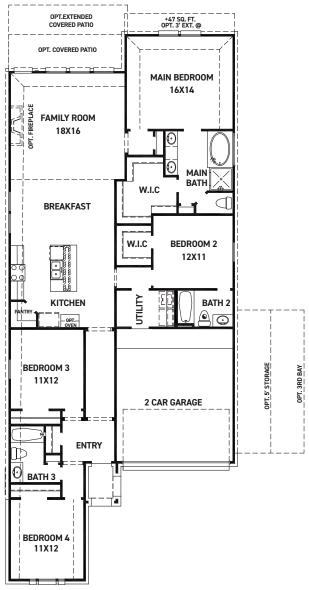






## **Franklin**

MAIN BEDROOM

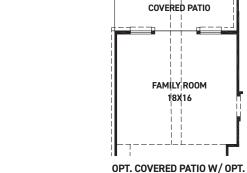


FIRST FLOOR PLAN

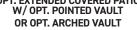
**BREAKFAST** KITCHEN **KITCHEN UPGRADE 2** 



EXTENDED **COVERED PATIO** 



**OPT. EXTENDED COVERED PATIO** W/ OPT. POINTED VAULT **OR OPT. ARCHED VAULT** 



REV 04/24 (451F)

**FAMILY ROOM** 

18X16

## **FEATURES:**

- 2,022 SQUARE FT.
- 4 BEDROOM
- 3 BATHROOM
- 2 CAR GARAGE







POINTED VAULT

OR OPT. ARCHED VAULT