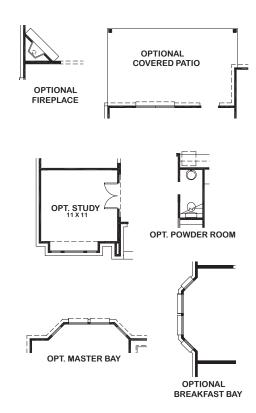


BRICK "B" BRICK "B" BRICK "B" W.I.C MASTER SUITE MASTER FAMILY ROOM BATH BATH 2 BEDROOM 2 BREAKFAST 11 X 14 W.I.C KITCHEN OPT. OVEN DINING ROOM 2 CAR GARAGE ENTRY LIVING ROOM FIRST FLOOR



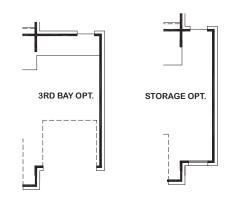


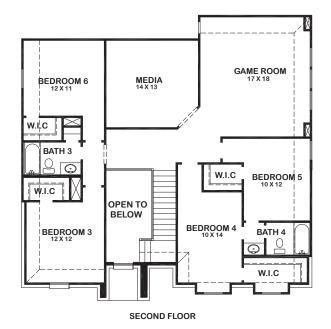
MANCHESTER



Features:

- Approx. 3912 Square Feet
- 6 Bedroom
- 4 Bath





These drawings are conceptual only and are for the convenience of reference. They should not be relied upon as representations, express or implied, of the final detail of the residences. The builder expressly reserves the right to make modifications, revisions, and changes it deems desirable in its sole and absolute discretion. Dimensions and square footages are approximate and may vary with actual construction. rev 1/20 (5511)





MANCHESTER



ELEVATION 1



ELEVATION 2



ELEVATION 3

These drawings are conceptual only and are for the convenience of reference. They should not be relied upon as representations, express or implied, of the final detail of the residences. The builder expressly reserves the right to make modifications, revisions, and changes it deems desirable in its sole and absolute discretion. Dimensions and square footages are approximate and may vary with actual construction. rev 1/20 (5511)

